Data Sheet for SAW Components

Band 8 Rx

Single Filter


Product ID: LAS0943A15

Date: Mar. 10, 2021 Revision: 1.1

Features

- Package Size : 1.1 x 0.9 x 0.5max mm
- Single-Ended Input and Output
- $igodoldsymbol{\bullet}$ Terminating Impedance : 50 Ω
- Moisture Sensitivity Level 3
- ESD Sensitive Device





Electrical SpecificationsBand8 RxTemperature Range for Specification :-30 to +85 ° C							
Ant to Rx		Min.	Typ.	Max.	Un		
Insertion Loss							
925 – 960	MHz	-	1.9	2.8	dB		
Pass Band Ripple							
925 - 960	MHz	-	0.9	2.1	dB		
VSWR							
925 - 960	MHz	-	1.9	2.2			
Absolute Attenuation							
1 - 880	MHz	40	44	-	dB		
45	MHz	50	63	-	dB		
835 – 870	MHz	40	48	-	dB		
880.25 - 914.75	MHz	44	50	-	dB		
902.5 - 910	MHz	44	54	-	dB		
1710 – 1785	MHz	40	51		dB		
1805 – 1920	MHz	40	53		dB		
1920 – 1980	MHz	40	54	-	dB		
2400 – 2500	MHz	40	50	-	dB		
2685 – 2790	MHz	37	47	-	dB		
2775 – 2880	MHz	37	46	-	dB		
3700 - 3840	MHz	35	42	-	dB		
4625 - 4800	MHz	35	42	-	dB		
4900 – 5950	MHz	27	38	-	dB		
5550 - 5725	MHz	30	42	-	dB		
6475 - 6720	MHz	20	37	-	dB		
7400 - 7680	MHz	10	23	-	dB		





Maximum Ratings

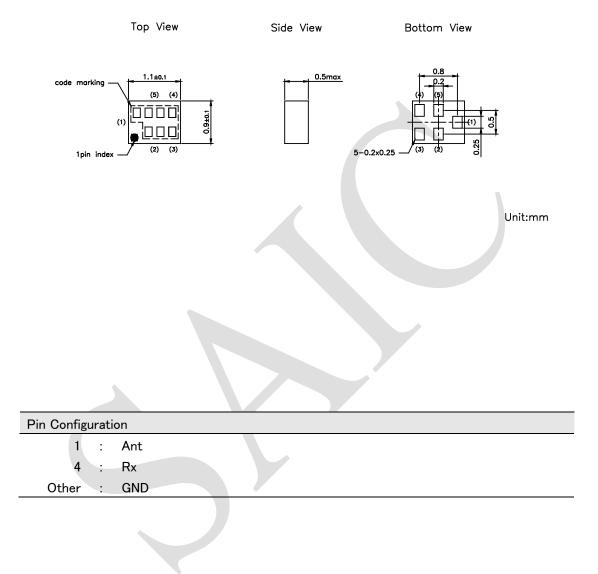
Item	Rating	Condition / Remark
Storage Temperature	–40 to +85 \degree C	
DC Voltage	0 V	
Input Power	+15 dBm	CW , +55 ° C , 2000 h

Recommended Operating Conditions

Item	Rating	Condition / Remark
Operating Temperature, T_{CASE}	-30 to +85 \degree C	

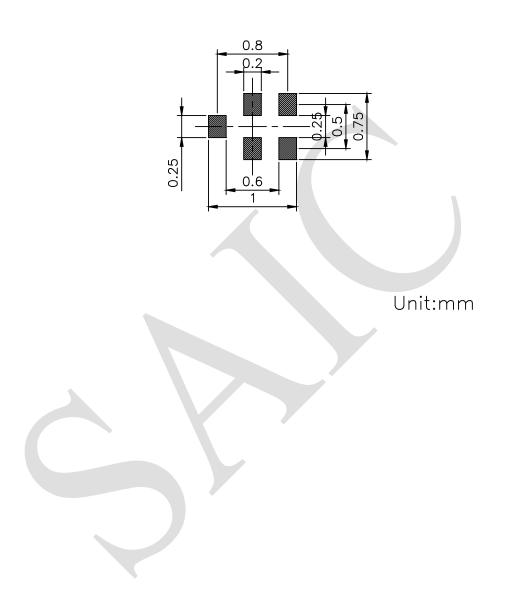


Package Information





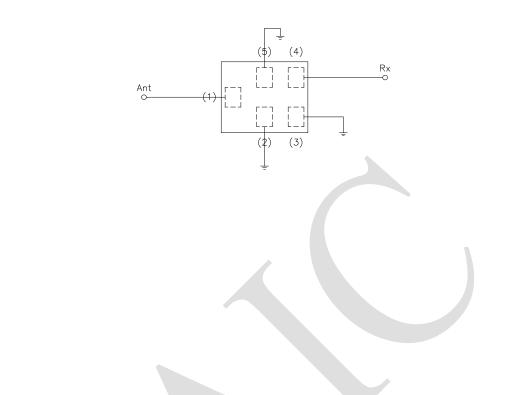
Land Pattern





Datasheet

Application Circuit



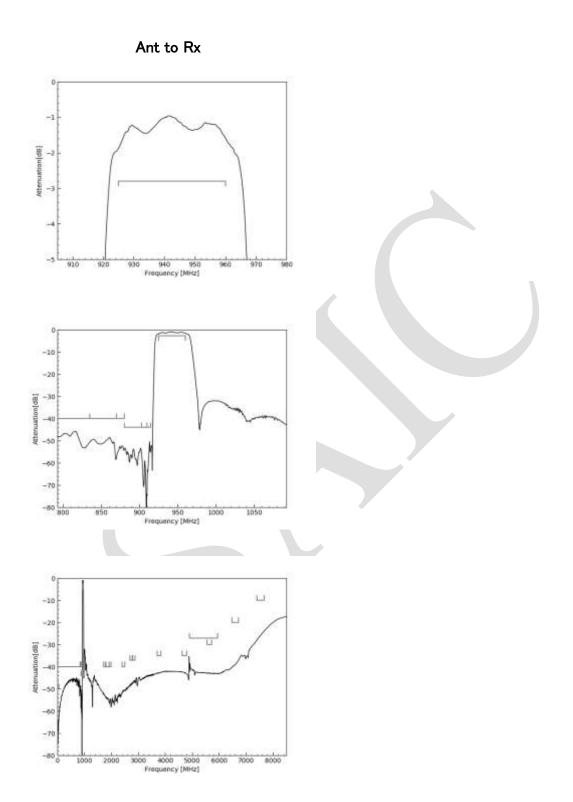
Port	Terminating Z	Matching Component	
Ant	50 Ω		
Rx	50 Ω		

For ESD protection, external shunt inductor at all ports is recommended.



Electrical Characteristics

Band8 Rx

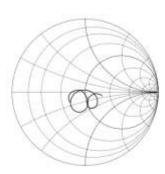




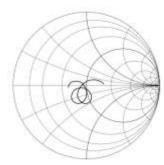
Electrical Characteristics

Band8 Rx

Ant Port Impedance



Rx Port Impedance

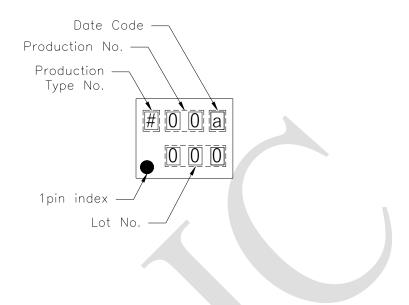


LAS0943A15

Rev. 1.1 2021.03



Marking Information



Production type No.(S: Sample, P: Production) Product No. : 15

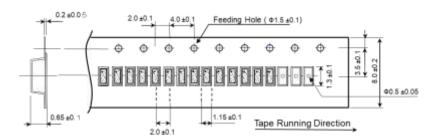
Lot No.(Indicated by 0 $\widetilde{}$ 9 or A to Z and a to z, except I, O, i, o and I)

	t duto t											
Year	Jan	Feb	Mar	Apr	May	Jun	Jul	Aug	Sep	Oct	Nov	Dec
2018	а	b	С	d	е	f	g	h	j	k	I	m
2019	n	р	q	r	S	t	u	v	w	х	У	z
2020	А	В	С	D	E	F	G	Н	J	К	L	М
2021	Ν	Ρ	Q	R	S	Т	U	V	W	Х	Y	Z


Product date code:



Tape Information

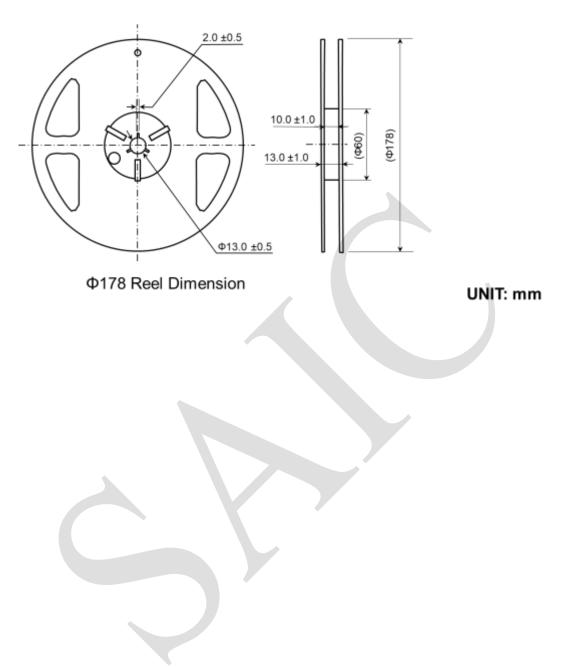


UNIT: mm





Reel Information



LAS0943A15

Rev. 1.1 2021.03





Ordering Code

Part Number	Description
LAS0943A-SA	Bulk (few pieces)
LAS0943A-MB	Tape & Reel 3,000 pcs/reel
LAS0943A-MC	Tape & Reel 10,000 pcs/reel
LAS0943A-SZ	EVB





Revision History

Revision	Date	Description
1.0	Mar. 01, 2021	● Initial Release
1.1	Mar. 10, 2021	 Updated "Electrical Specifications", "Electrical Characteristics".





Important Notice

The information contained herein is as of the date of issue. The products or all information contained herein is subject to change without notice. Xiamen Sanan Integrated Circuit Co., Ltd. and subsidiaries (hereinafter referred to as "Sanan") assumes no responsibility for errors or omissions in the information contained herein. Customers should verify the latest relevant information before ordering for Sanan products.

All of the contents may be used only for informational purposes by the customer. The information contained herein or any use of such information or Sanan products does not grant, either expressed or implied, to any party the intellectual property rights, patent rights, licenses and related rights. Sanan assume no responsibility for any damages and defects from the use of the information contained herein. Customers should verify Sanan products in actual condition and operating environment before using.

Sanan products are intended for use in mobile phone, PC, AV equipment, OA equipment, home electric appliances, office equipment, or other general electronic equipment. Sanan products are not warranted or authorized for use as critical components in aircraft, power plant, medical, life-saving, life-sustaining and other high reliability applications which can cause severe damages or personal injury or death.

The scope of the warranty of Sanan products is limited to products alone and Sanan does not assume any responsibility for any damages induced by the failure of the products without the express written agreement of Sanan.

Not to be used, duplicated, reproduced, modified, republished and revealed in whole or in part to others without the express written permission of Sanan.

Copyright © 2019 Xiamen Sanan Integrated Circuit Co., Ltd. All Rights Reserved.